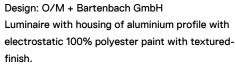


## inVision

6,5W / 645lm / 4000K / DALI / Flood 52° / 150mm

60113



Focal-lens with complex surface and individual complex surface rips to provide a focal point through an aperture for glare free area illumination.

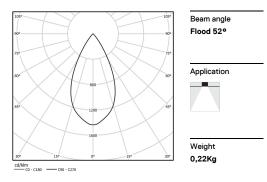
Special springs available on request.

LED CRI>80 / >50.000h, L80/B10 / 2-step MacAdam Power supply included. IP20 | 230Vac | 50/60Hz

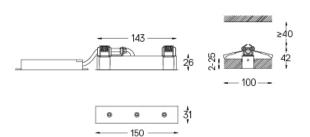


1000K	Light Source	Luminaire
Power	6,5W	8,1W
Flux	850lm	645lm
Efficiency	131lm/W	124lm/W
LOR	-	76%
UGR	-	<16

~ ~



mm m	∠J 26x144



## Finishes

O .01 White / RAL 9010

● .02 Black / RAL 9005

For the specific supply of "DALI 2" drivers, please contact: support@om-light.com

The cutout dimensions are for plasterboard ceilings. For other type of material please contact: support@om-light.com

## Data according to regulations

2019/2020/EU supplemented by 2021/341 |2019/2015/EU supplemented by 2021/340/EU Energy Consumption Labelling Ordinance. This product contains a light source of efficiency class D Model Identifier 4053560264H