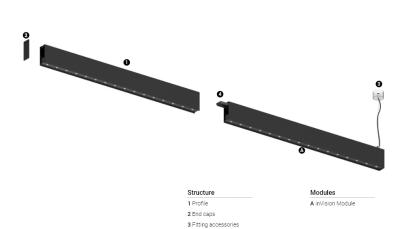
## O/M



4 Profile coupling

## inVision35 Made-to-measure

14W / 1300lm / 4000K / On/Off / Flood 52° / 600mm

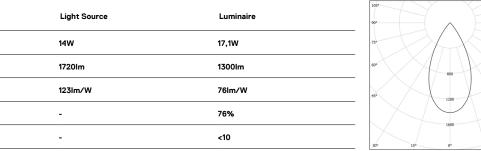
60968

Design: O/M + Bartenbach GmbH inVision module with housing and perforated cover plate made of aluminium with textured-paint finish.

LED CRI>80 / >50.000h, L80/B10 / 2-step MacAdam Power supply included. IP20 | 230Vac | 50/60Hz

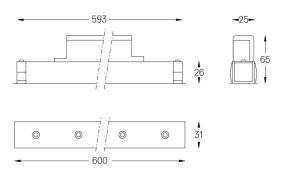


| 1000K      | Light Source | Luminaire |
|------------|--------------|-----------|
| Power      | 14W          | 17,1W     |
| Flux       | 1720lm       | 1300lm    |
| Efficiency | 123lm/W      | 76lm/W    |
| LOR        | -            | 76%       |
| UGR        | -            | <10       |



Beam angle Flood 52° Application Weight 0,5Kg

mm



## Finishes

O .01 White / RAL 9010 ● .02 Black / RAL 9005

Choose the length and layout of the system exactly as you want it, to model the right lighting functions for different tasks. For further information please contact: support@om-light.com