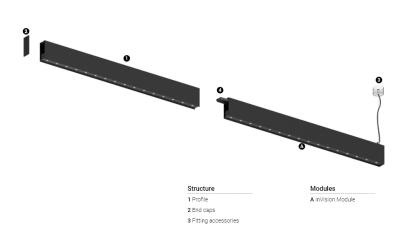
## O/M



4 Profile coupling

## inVision45 Made-to-measure

21W / 1950lm / 4000K / On/Off / Flood 52° / 900mm

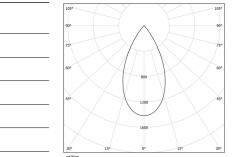
64038

Design: O/M + Bartenbach GmbH inVision module with housing and perforated cover plate made of aluminium with textured-paint finish.

LED CRI>80 / >50.000h, L80/B10 / 2-step MacAdam Power supply included. IP20 | 230Vac | 50/60Hz



1000K	Light Source	Luminaire	
Power	21W	25,6W	
Flux	2580lm	1950lm	
Efficiency	123lm/W	76lm/W	
LOR	-	76%	
UGR	-	<10	



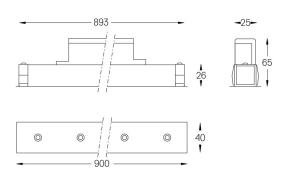
Beam angle Flood 52° Application

Weight 0,6Kg

Fir	nis	he	S

O .01 White / RAL 9010 ● .02 Black / RAL 9005

Choose the length and layout of the system exactly as you want it, to model the right lighting functions for different tasks. For further information please contact: support@om-light.com



mm