



Sky **Pendant**

21W / 2320lm / 4000K / On/Off / Diffuse / ø400mm

64588

Design: O/M

Pendant luminaire made of aluminium body with electrostatic 100% polyester paint with texturedfinish suitable for adverse climate conditions. Frosted acrylic diffuser with perfect light uniformity. Suspension system with millimetric height adjustment ordered separately.

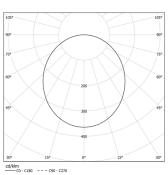
Power supply base made of clear polycarbonate, clear power cable (3x0,75mm²) and steel suspension cables (1,2mm) with millimetric height adjustment system supplied separately.

Accessories supplied separately.

LED: CRI>80 />50.000h, L80/B10 / 3-step MacAdam Power supply included. IP43 | 230Vac | 50/60Hz

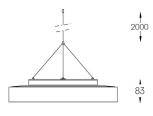


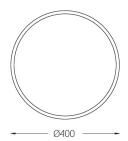
1000K	Light Source	Luminaire
Power	21W	26W
Flux	3430lm	2320lm
Efficiency	163lm/W	89lm/W
LOR	-	68%
UGR	-	<25



Beam angle Diffuse Application Weight 4,5Kg

mm





Finishes

O .01 White / RAL 9010

● .02 Black / RAL 9005

.03 Grey / RAL 9006

Mandatory

59080 Pendant fitting accessory 54034 Clear Base ø60x35mm

Data according to regulations

2019/2020/EU supplemented by 2021/341 |2019/2015/EU supplemented by 2021/340/EU Energy Consumption Labelling Ordinance. This product contains a light source of efficiency class C Model Identifier 89603356